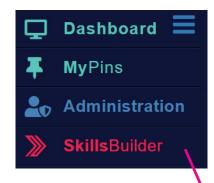
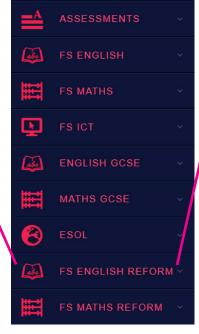


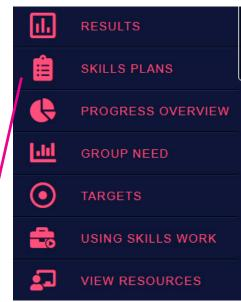
Admin Assign Criteria for a Learner or Group

Assigning Criteria for a Learner

From your tutor account select **'Skills Builder'** on the **'Side menu'** Select from the **required subject** e.g. FS REFORM English / Maths Select **Skills Plans**

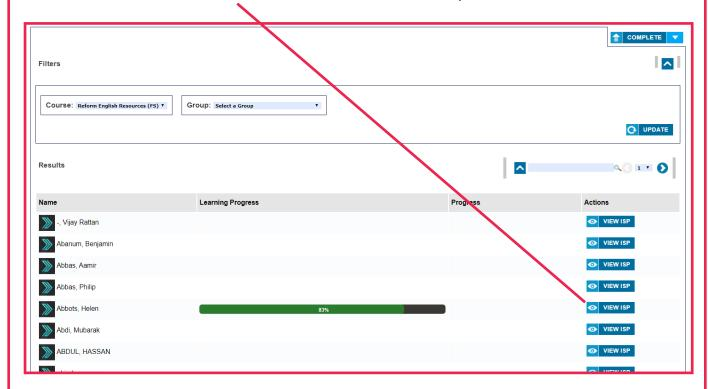




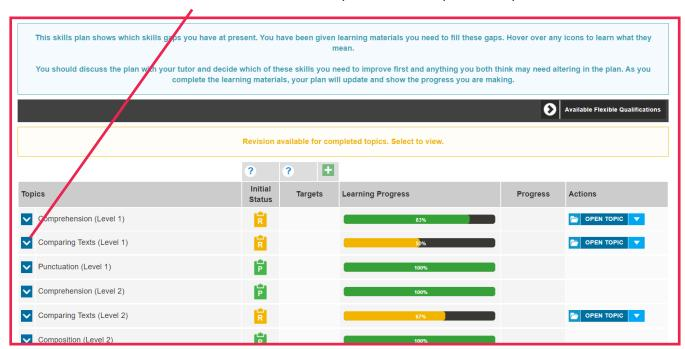




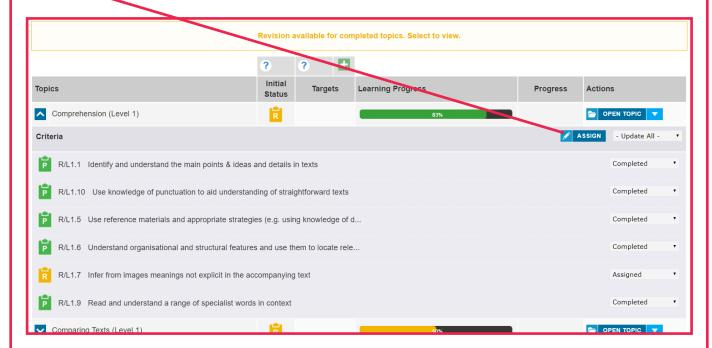
Once location, select **View ISP** button next to the required learner.




Select the 'Blue and White Arrow' to expand the required topic



Click 'Assign' option for the required Topic to see the criteria

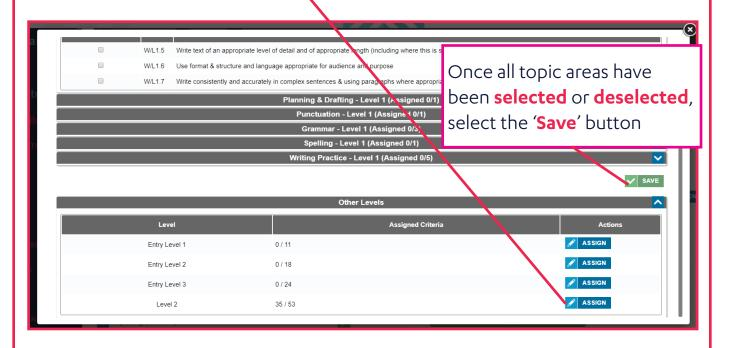


Scroll through the topic area and 'Select' or 'Deselect' the criteria you require using the check boxes, or scroll down to change level before assigning criteria.



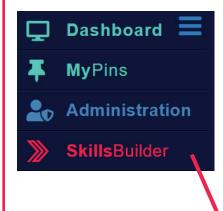


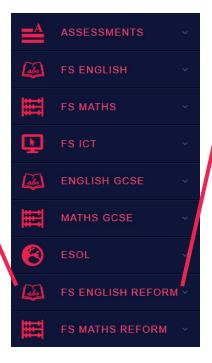
If you want to change the level of the topics to select topic areas from these, you can scroll down and select the 'Assign' button next to each level.

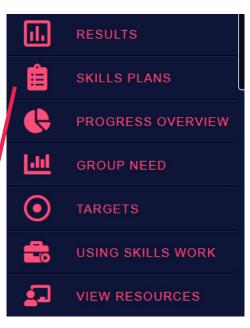


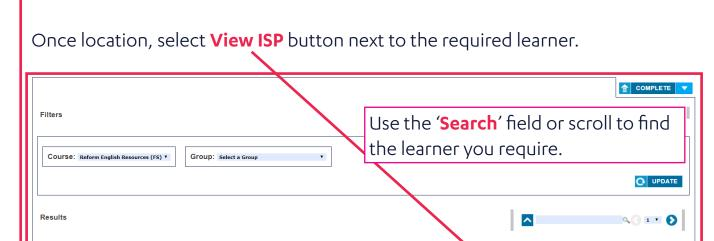
Assigning Criteria for a Group

From your tutor account select **'Skills Builder'** on the **'Side menu'** Select from the **required subject** e.g. FS REFORM English / Maths Select **Skills Plans**





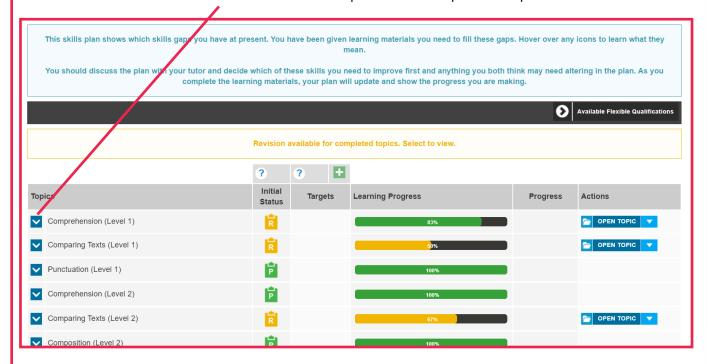




Select the 'Blue and White Arrow' to expand the required topic

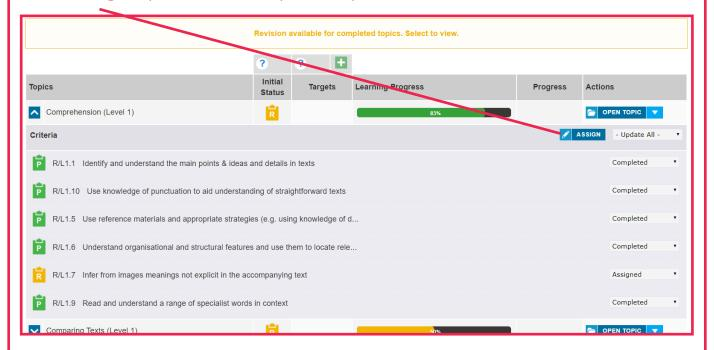
Learning Progress

-, Vijay Rattan Abanum, Benjamin Abbas, Aamir Abbas, Philip Abbots, Helen Abdi, Mubarak ABDUL, HASSAN

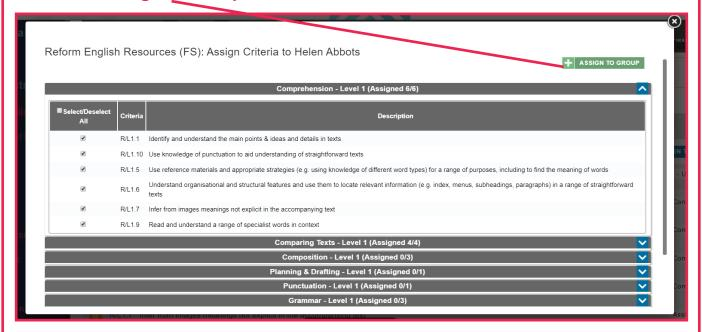




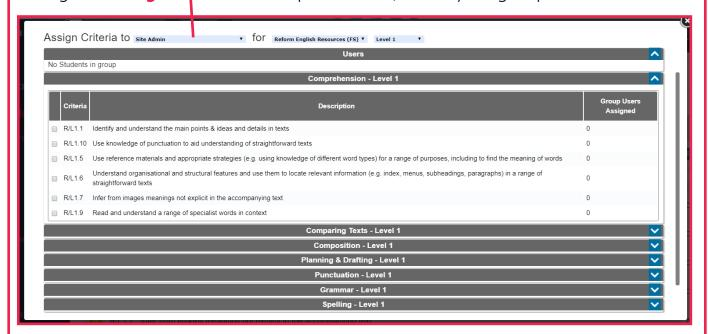
Click 'Assign' option for the required Topic to see the criteria



Select the 'Assign to Group' button

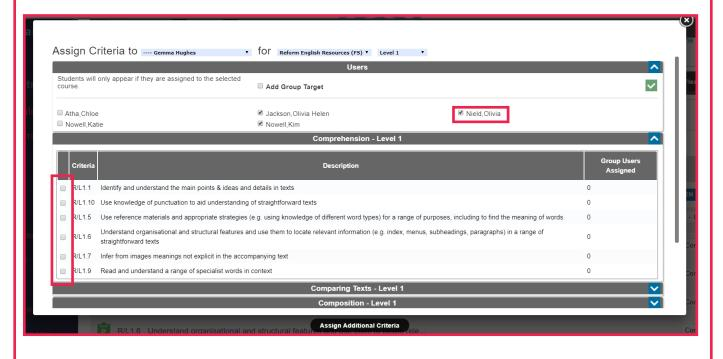


Using the 'Assign Criteria to' drop down box, select your group.



Select the learners (Users) to be allocated the topic areas using the **check boxes** next to them.

Choose topic area criteria to be assigned to the learners selected, using the **check boxes** next to them.





Once all topic area criteria has been selected, scroll down and select 'Save' button.

